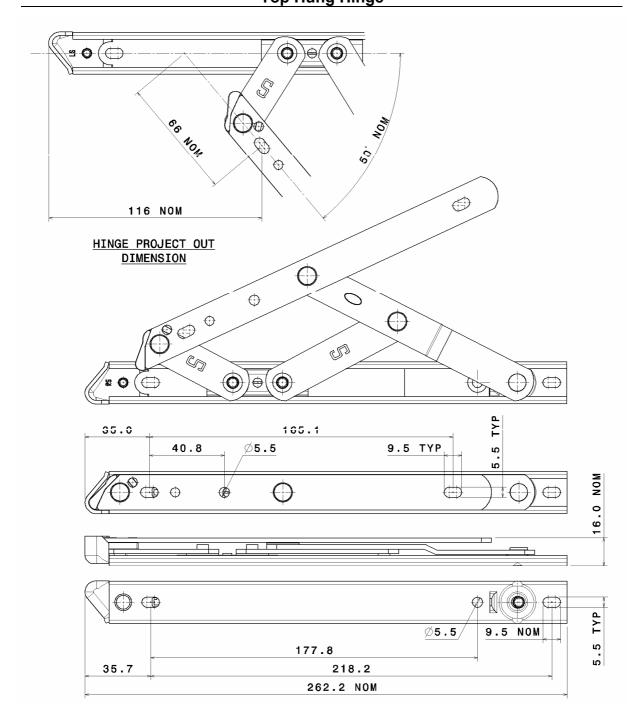
ASSEMBLY SHEET - SPT10 Top Hung Hinge



Hinge	Max. Vent	Min. Vent	Max. Vent	Max. Vent	Hardware
Code	Weight (Kg)	Height (mm)	Height (mm)	Width (mm)	Cavity (mm)
SPT10	40	267	635	See profile manufacturers recommendations	16 - 18

Not to Scale, All dimensions in mm

It is the responsibility of the user to ensure that this document is at the latest issue.

Due to our policy of continual product improvement we reserve the right to alter specifications without notice.

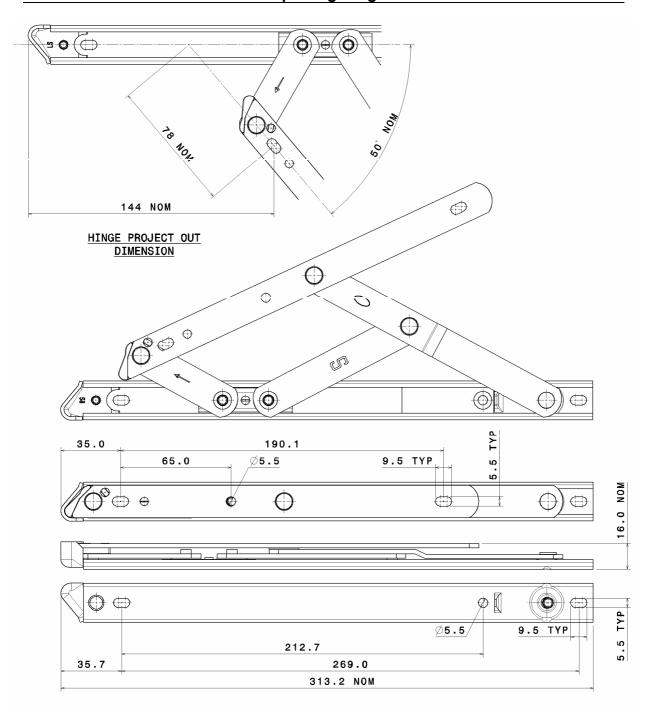
It is the responsibility of the window manufacturer to ensure that the finished window meets the required performance and safety specification.



ISSUE: September, 2007

ISSUE: September, 2007

ASSEMBLY SHEET - SPT12 Top Hung Hinge



Hinge	Max. Vent	Min. Vent	Max. Vent	Max. Vent	Hardware
Code	Weight (Kg)	Height (mm)	Height (mm)	Width (mm)	Cavity (mm)
SPT12	50	635	787	See profile manufacturers recommendations	16 - 18

Not to Scale, All dimensions in mm

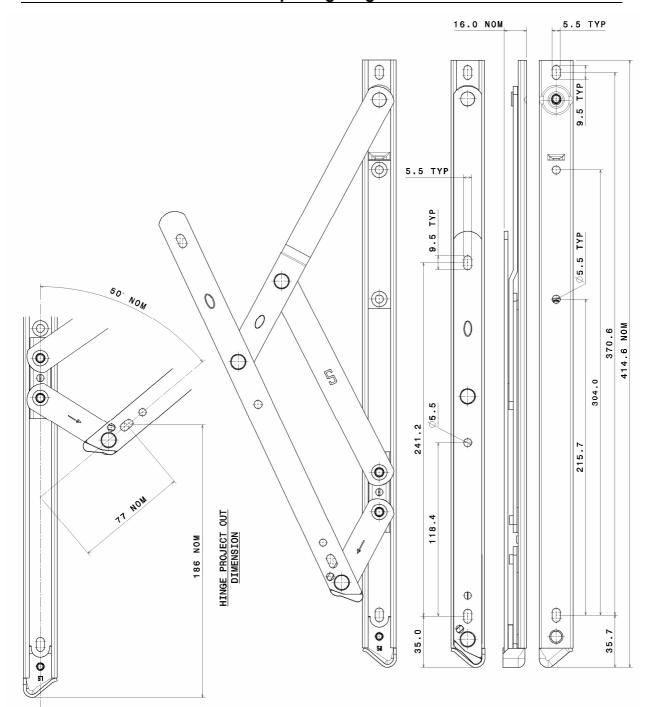
It is the responsibility of the user to ensure that this document is at the latest issue.

Due to our policy of continual product improvement we reserve the right to alter specifications without notice.

It is the responsibility of the window manufacturer to ensure that the finished window meets the required performance and safety specification.



ASSEMBLY SHEET - SPT16 Top Hung Hinge



Hinge	Max. Vent	Min. Vent	Max. Vent	Max. Vent	Hardware
Code	Weight (Kg)	Height (mm)	Height (mm)	Width (mm)	Cavity (mm)
SPT16	65	787	1090	See profile manufacturers recommendations	16 - 18

Not to Scale, All dimensions in mm

It is the responsibility of the user to ensure that this document is at the latest issue.

Due to our policy of continual product improvement we reserve the right to alter specifications without notice.

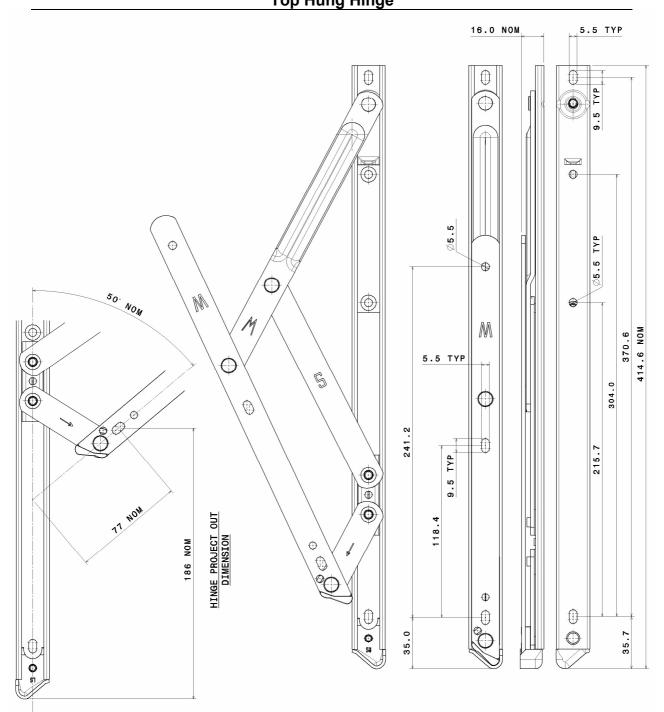
It is the responsibility of the window manufacturer to ensure that the finished window meets the required performance and safety specification.



ISSUE: September, 2007

SECTION 6.2 SHEET 4 of 10

ASSEMBLY SHEET - SPT16W Top Hung Hinge



Hinge	Max. Vent	Min. Vent	Max. Vent	Max. Vent	Hardware
Code	Weight (Kg)	Height (mm)	Height (mm)	Width (mm)	Cavity (mm)
SPT16W	65	787	1090	See profile manufacturers recommendations	16 - 18

Not to Scale, All dimensions in mm

It is the responsibility of the user to ensure that this document is at the latest issue.

Due to our policy of continual product improvement we reserve the right to alter specifications without notice.

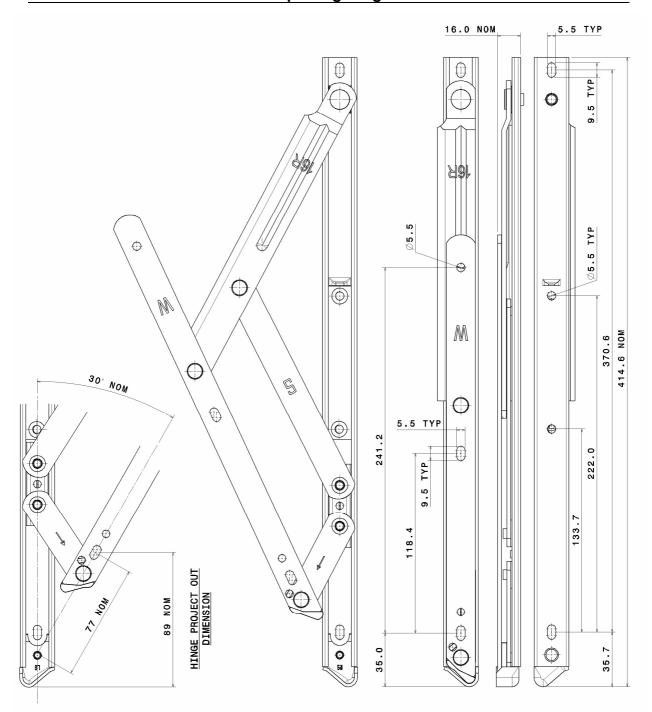
It is the responsibility of the window manufacturer to ensure that the finished window meets the required performance and safety specification.



ISSUE: September, 2007

SECTION 6.2 SHEET 5 of 10

ASSEMBLY SHEET - SPTH16 Top Hung Hinge



Hinge	Max. Vent	Min. Vent	Max. Vent	Max. Vent	Hardware
Code	Weight (Kg)	Height (mm)	Height (mm)	Width (mm)	Cavity (mm)
SPTH16	100	600	1100	See profile manufacturers recommendations	16 - 18

Not to Scale, All dimensions in mm

It is the responsibility of the user to ensure that this document is at the latest issue.

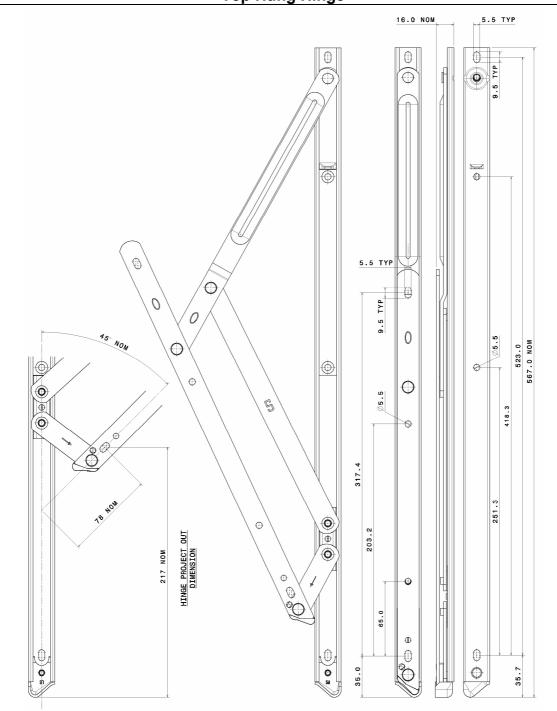
Due to our policy of continual product improvement we reserve the right to alter specifications without notice.

It is the responsibility of the window manufacturer to ensure that the finished window meets the required performance and safety specification.



ISSUE: September, 2007

ASSEMBLY SHEET - SPT22 Top Hung Hinge



Hinge	Max. Vent	Min. Vent	Max. Vent	Max. Vent	Hardware
Code	Weight (Kg)	Height (mm)	Height (mm)	Width (mm)	Cavity (mm)
SPT22	100	1090	1500	See profile manufacturers recommendations	16 - 18

Not to Scale, All dimensions in mm

It is the responsibility of the user to ensure that this document is at the latest issue.

Due to our policy of continual product improvement we reserve the right to alter specifications without notice.

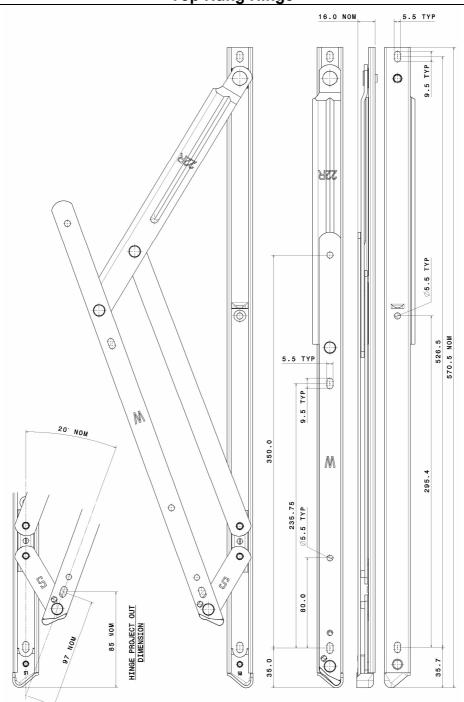
It is the responsibility of the window manufacturer to ensure that the finished window meets the required performance and safety specification.



ISSUE: September, 2007

SECTION 6.2 SHEET 7 of 10

ASSEMBLY SHEET - SPT22W Top Hung Hinge



Hinge	Max. Vent	Min. Vent	Max. Vent	Max. Vent	Hardware
Code	Weight (Kg)	Height (mm)	Height (mm)	Width (mm)	Cavity (mm)
SPT22W	100	1500	2000	See profile manufacturers recommendations	16 - 18

Not to Scale, All dimensions in mm

It is the responsibility of the user to ensure that this document is at the latest issue.

Due to our policy of continual product improvement we reserve the right to alter specifications without notice.

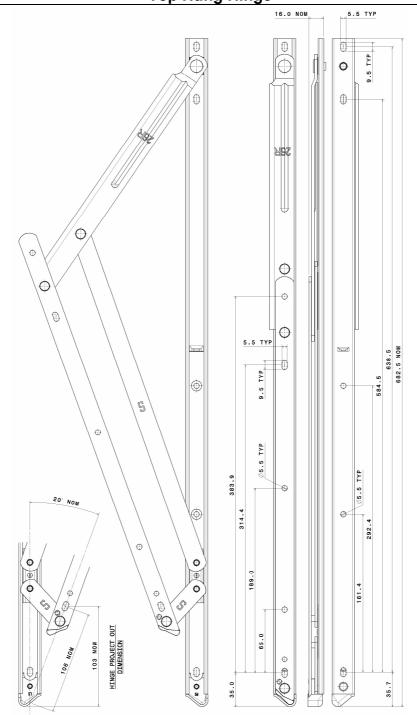
It is the responsibility of the window manufacturer to ensure that the finished window meets the required performance and safety specification.



ISSUE: September, 2007

SECTION 6.2 SHEET 8 of 10

ASSEMBLY SHEET - SPT26 Top Hung Hinge



Hinge	Max. Vent	Min. Vent	Max. Vent	Max. Vent	Hardware
Code	Weight (Kg)	Height (mm)	Height (mm)	Width (mm)	Cavity (mm)
SPT26	180	2000	2500	See profile manufacturers recommendations	16 - 18

Not to Scale, All dimensions in mm

It is the responsibility of the user to ensure that this document is at the latest issue.

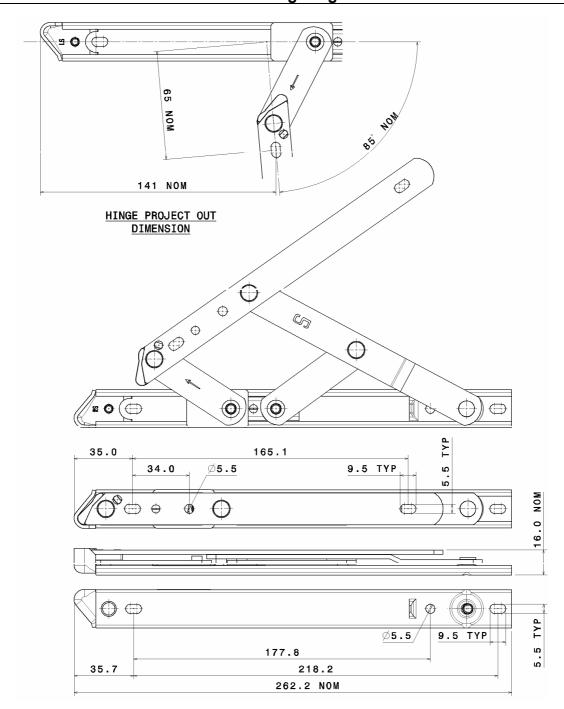
Due to our policy of continual product improvement we reserve the right to alter specifications without notice.

It is the responsibility of the window manufacturer to ensure that the finished window meets the required performance and safety specification.



ISSUE: September, 2007

ASSEMBLY SHEET - SPS10 Side Hung Hinge



Hinge	Max. Vent	Min. Vent	Max. Vent	Max. Vent	Hardware
Code	Weight (Kg)	Width (mm)	Width (mm)	Height (mm)	Cavity (mm)
SPS10	38	300	660	See profile manufacturers recommendations	16 - 18

Not to Scale, All dimensions in mm

It is the responsibility of the user to ensure that this document is at the latest issue.

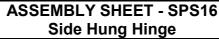
Due to our policy of continual product improvement we reserve the right to alter specifications without notice.

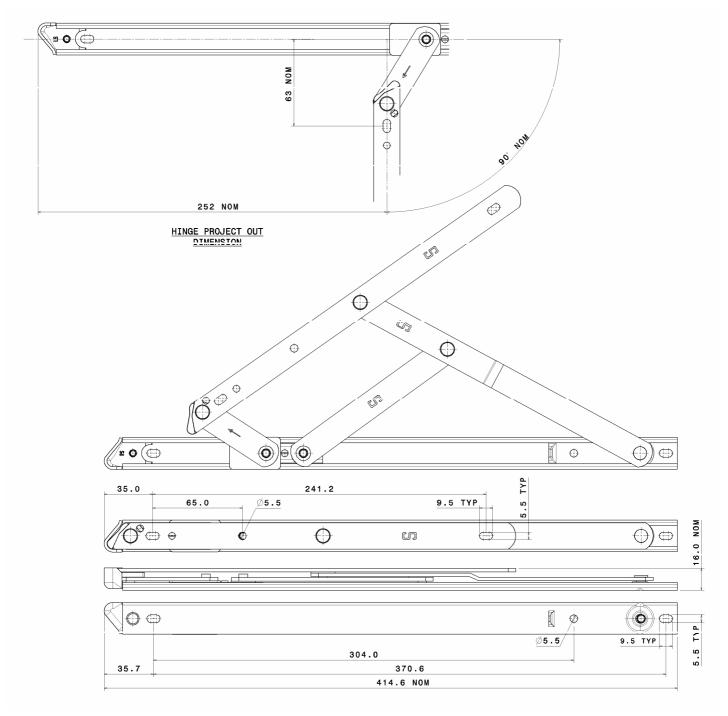
It is the responsibility of the window manufacturer to ensure that the finished window meets the required performance and safety specification.



ISSUE: September, 2007

ISSUE: September, 2007





Hinge	Max. Vent	Min. Vent	Max. Vent	Max. Vent	Hardware
Code	Weight (Kg)	Width (mm)	Width (mm)	Height (mm)	Cavity (mm)
SPS16	47	450	838	See profile manufacturers recommendations	16 - 18

Not to Scale, All dimensions in mm

It is the responsibility of the user to ensure that this document is at the latest issue.

Due to our policy of continual product improvement we reserve the right to alter specifications without notice.

It is the responsibility of the window manufacturer to ensure that the finished window meets the required performance and safety specification.

