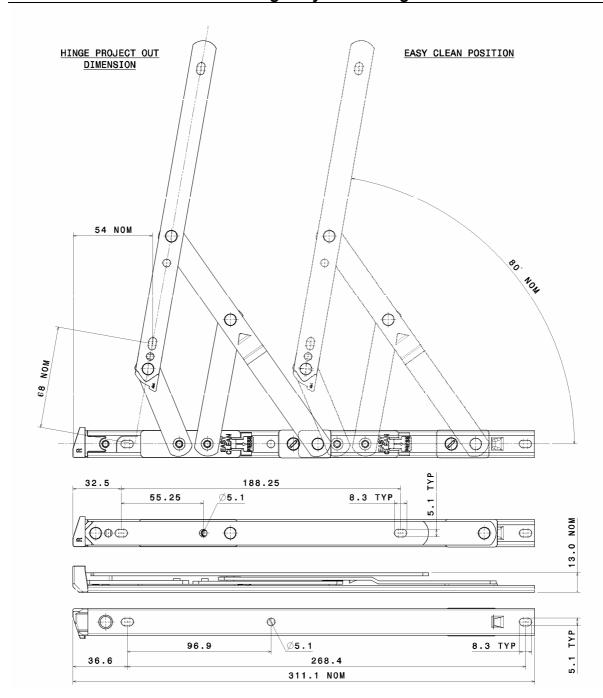
ASSEMBLY SHEET - EDSE12 Side Hung Easy Clean Hinge



Hinge	Max. Vent	Min. Vent	Max. Vent	Max. Vent	Hardware
Code	Weight (Kg)	Width (mm)	Width (mm)	Height (mm)	Cavity (mm)
EDSE12	22	300	600	See profile manufacturers recommendations	13 - 14

Not to Scale, All dimensions in mm

It is the responsibility of the user to ensure that this document is at the latest issue.

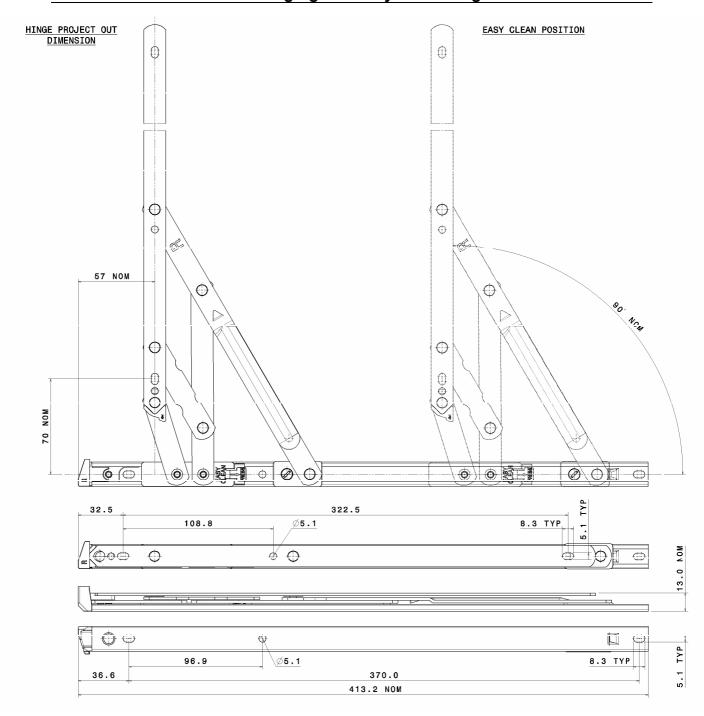
Due to our policy of continual product improvement we reserve the right to alter specifications without notice.

It is the responsibility of the window manufacturer to ensure that the finished window meets the required performance and safety specification.



ISSUE: March, 2006

ASSEMBLY SHEET - EDSE16 Side Hung Egress/Easy Clean Hinge



Hinge	Max. Vent	Min. Vent	Max. Vent	Max. Vent	Hardware
Code	Weight (Kg)	Width (mm)	Width (mm)	Height (mm)	Cavity (mm)
EDSE16	24	400	700	See profile manufacturers recommendations	13 - 14

Not to Scale, All dimensions in mm

It is the responsibility of the user to ensure that this document is at the latest issue.

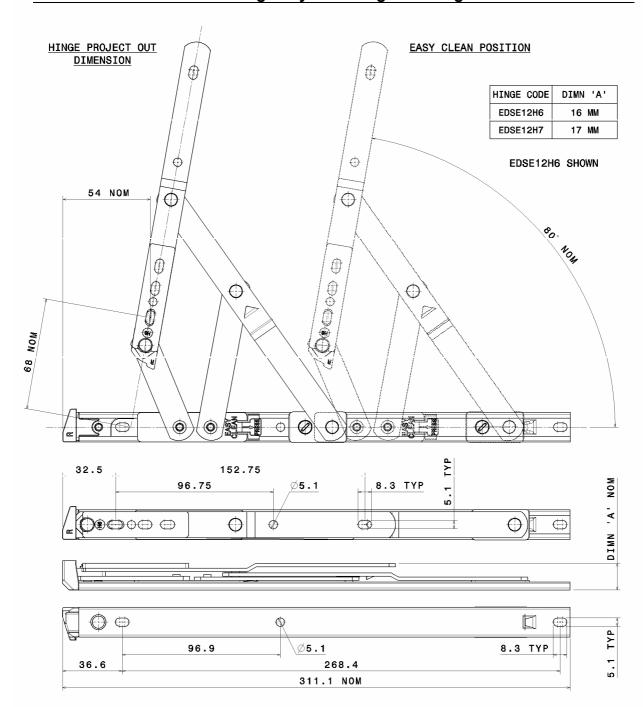
Due to our policy of continual product improvement we reserve the right to alter specifications without notice.

It is the responsibility of the window manufacturer to ensure that the finished window meets the required performance and safety specification.



ISSUE: March, 2006

ASSEMBLY SHEET - EDSE12H6/H7 Side Hung Easy Clean Highline Hinges



Hinge	Max. Vent	Min. Vent	Max. Vent	Max. Vent	Hardware
Code	Weight (Kg)	Width (mm)	Width (mm)	Height (mm)	Cavity (mm)
EDSE12H6/H7	22	300	600	See profile manufacturers recommendations	"A" +1/-0

Not to Scale, All dimensions in mm

It is the responsibility of the user to ensure that this document is at the latest issue.

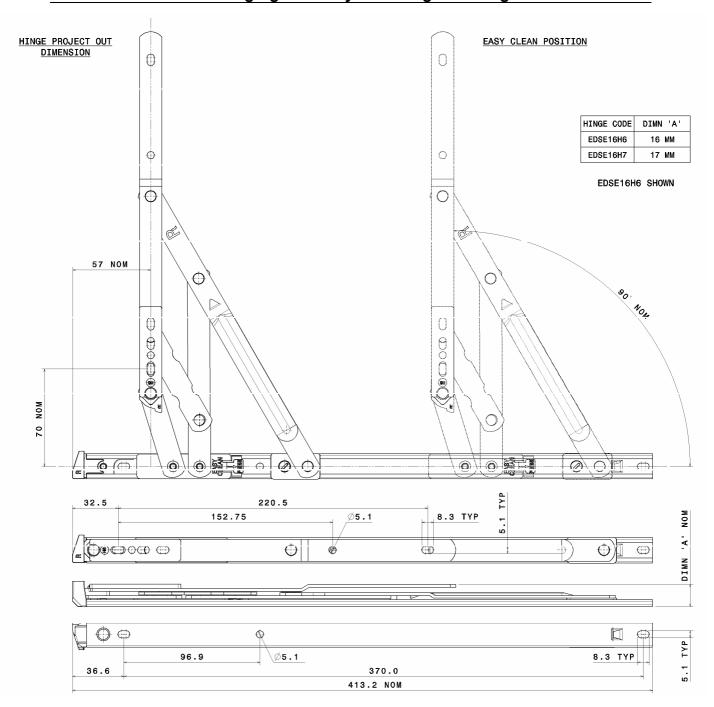
Due to our policy of continual product improvement we reserve the right to alter specifications without notice.

It is the responsibility of the window manufacturer to ensure that the finished window meets the required performance and safety specification.



ISSUE: March, 2006

ASSEMBLY SHEET - EDSE16H6/H7 Side Hung Egress/Easy Clean Highline Hinges



Hinge	Max. Vent	Min. Vent	Max. Vent	Max. Vent	Hardware
Code	Weight (Kg)	Width (mm)	Width (mm)	Height (mm)	Cavity (mm)
EDSE16H6/H7	24	400	700	See profile manufacturers recommendations	"A" +1/-0

Not to Scale, All dimensions in mm

It is the responsibility of the user to ensure that this document is at the latest issue.

Due to our policy of continual product improvement we reserve the right to alter specifications without notice.

It is the responsibility of the window manufacturer to ensure that the finished window meets the required performance and safety specification.



ISSUE: March, 2006